

## ECVP/ESVP Summer School in Veterinary Pathology



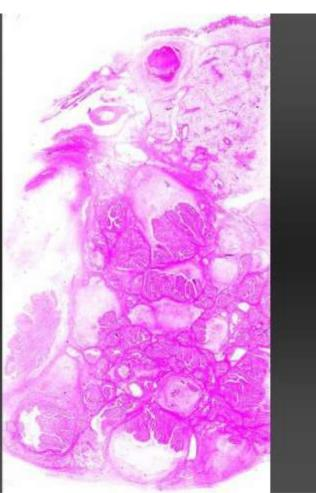
## **Marie Curie Training Courses**

Summer School 2004 - Reptile Case 21

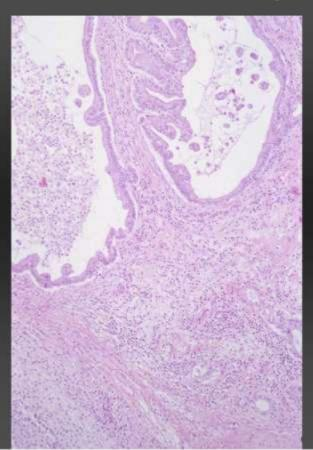


# 21 lizard
Central Bearded Dragon
Pogona vitticeps
Liver

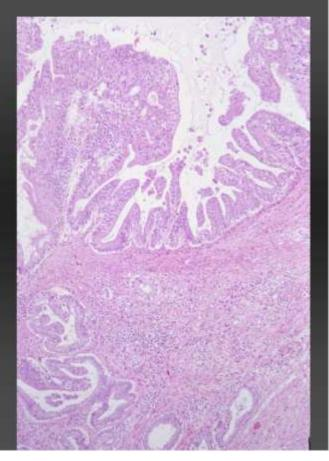


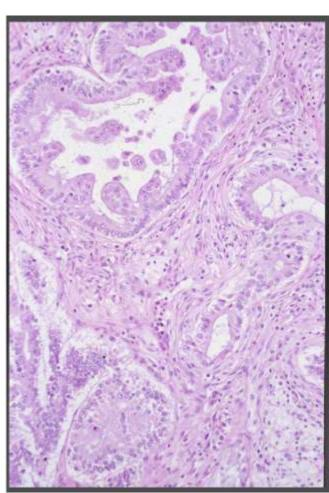


# 21 lizard Central Bearded Dragon



liver





# 21 lizard Central Bearded Dragon

Morphologic diagnosis:

Liver: cholangial carcinoma

pyogranulomatous hepatitis (with abscess formation), focal, moderate

fatty degeneration, diffuse, severe

Aetiologic diagnosis: none

